

ABSTRACT

Effective workflows are the backbone of any successful business, streamlining processes, enhancing efficiency, and enabling teams to focus on strategic goals. This guide explores comprehensive strategies for mastering workflows within business environments, emphasizing methods to optimize processes, utilize automation tools, and ensure alignment with organizational objectives. This guide covers the core principles of workflow management, key tools, best practices, and real-world examples to illustrate how to enhance operational efficiency and achieve sustainable growth.

INTRODUCTION

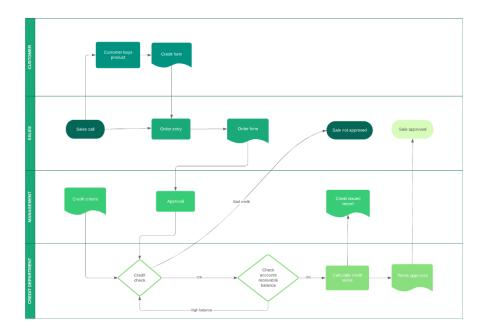
In today's competitive landscape, businesses are under constant pressure to optimize performance and reduce costs without compromising quality. One of the most effective ways to accomplish this is by implementing streamlined workflows that facilitate seamless collaboration and minimize repetitive tasks. Workflows represent the sequence of activities or tasks required to complete a business process. When properly designed and managed, they can significantly boost productivity, reduce the risk of human error, and ensure consistency across the organization.

I. What is a workflow? Benefits and examples of repeatable processes

According to Wikipedia, a workflow "consists of an orchestrated and repeatable pattern of business activity enabled by the systematic organization of resources into processes that transform materials, provide services, or process information." Maybe Wikipedia meant to say, put more simply, "a workflow defines the steps involved in the process of getting work done."

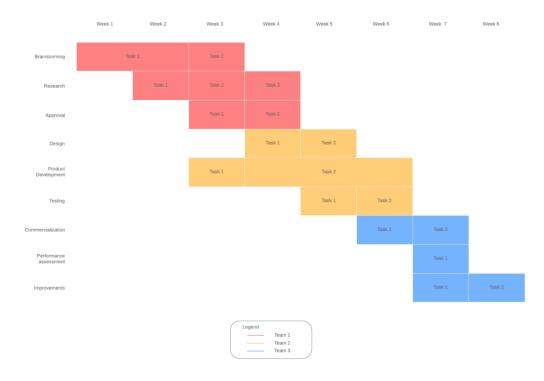
A business workflow is a repeatable process that consists of a series of tasks that generally need to be completed in a specific sequence. Think of it as work flowing from one stage to the next until it is finished.

Workflows are useful for ensuring that important processes are done the right way every time. For example, you may want to define a process workflow for onboarding new employees to ensure that all new employees get the information, policies, and resources they need to do their jobs.



A brief history of process workflows

The concept of workflows can be traced to Frederick Taylor and Henry Gantt, two mechanical engineers in the early 20th century who sought to improve industrial efficiency. Their work led to time and motion studies, which measure the time it takes employees to complete a task or a series of tasks in order to find ways to eliminate redundant or wasteful motion, thus defining a process that employees should follow to perform their jobs as efficiently as possible.



As industry and manufacturing grew, so did the workforce. The Gantt chart helped business managers and owners to figure out the most methodical and streamlined

ways to get work done. Working with Gantt charts, managers were able to understand and track:

- What tasks needed to be completed
- Who was responsible for each task
- How long it takes to complete each task

Understanding this information made it easier to streamline processes and to ensure that the right people were assigned to the right tasks and that there were enough resources to complete the task.

Why do you need workflows?

You may have a good idea of what you need to do to get your job done, and you might be resistant to being tied to a strict process. That is understandable because people generally don't like change. Often people get locked into thinking that what they are doing is the best way because it's the way they've always done it.

However, it's a good idea to look at creating a workflow for common procedures that are repeated often for the following reasons.

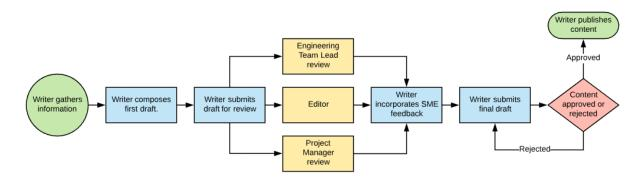
Improve business operations

By defining specific steps and sequences needed to complete a task, you can improve business operations by ensuring that the job is completed by the proper people, in the proper order, and within a specified timeframe.

A workflow can be designed for one person or for a group of people whose roles and assigned depend on each other to complete the project. For example, a simple workflow could describe the process for approving content in a software installation guide:

- A technical writer documents the installation instructions based on information gathered from subject matter experts.
- The document is sent to subject matter experts for review.
- The writer incorporates changes based on the review.
- The document is sent for final review.
- Document is approved or rejected.
- (Rejected) Writer revises draft and submits again.
- (Accepted) Document is published.

Writing down the steps is not exactly a workflow, but it is a good start. Formalizing and visualizing these workflows, like the example shown below, will help others understand these processes and make your business more efficient. We'll show you how to diagram a workflow a little later.



Eliminate redundant processes and activities

Startup companies are usually small and have fewer processes and activities in place than more mature enterprises. Using workflow diagrams and updating them as the company grows can help you more easily detect redundancies and eliminate waste better than simply observing and trying to track workflows with your eyes.

Implementing workflow management into your daily activities allows you to see the entire operation from beginning to end. And it becomes easier for you to incorporate changes to improve workflow and get rid of unnecessary steps, roles, and activities.

Reduce operational expenses

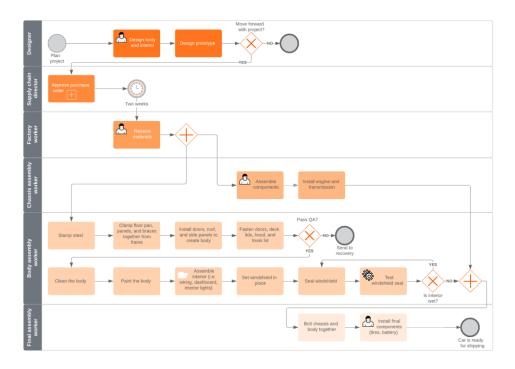
A workflow diagram can help you define best practices and streamline your business operations. As processes are streamlined and work gets done faster, you may find that you need fewer resources to get the job done. This can lower your costs as your profits increase because you can still meet the same goals and objectives with fewer resources.

Quickly respond to issues or problems

In the old days, like the '80s, workflow diagrams (or flowcharts) were drawn on paper, if they were drawn at all. It was a real chore to update these diagrams to address changes in processes. Because of this, some businesses were "set in their ways" and were inflexible and slow to respond to changing markets and evolving customer demands.

As the economy became more global and companies expanded beyond their native borders, it was more important to understand business processes and workflows so they could stay relevant in their markets. But the process of creating a workflow diagram was still very tedious and still on paper, meaning that workflows could become outdated very quickly after publication and implementation.

In the '90s, workflow management software was created to replace the paper-based workflow diagrams with electronic-based flowcharts that could be saved on a computer and updated with a few clicks. By the year 2005, software-based workflow management systems became more robust with the addition of Business Process Modeling and Notation (BPMN) tools.



Automate processes

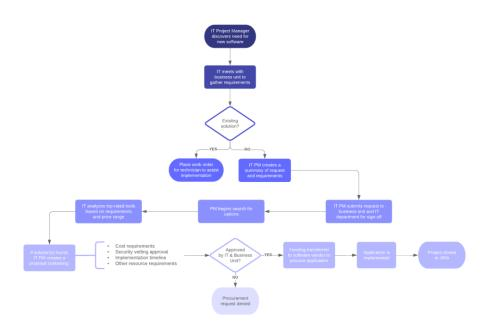
Business process workflows can help you see places in your operation that can be automated. For example, customer care procedures can trigger certain actions, such as emails and special offers, that will encourage customers to buy again. This type of automation can free up salespeople to concentrate on finding new customers and leave customer care associates to address any issues or problems that customers may face.

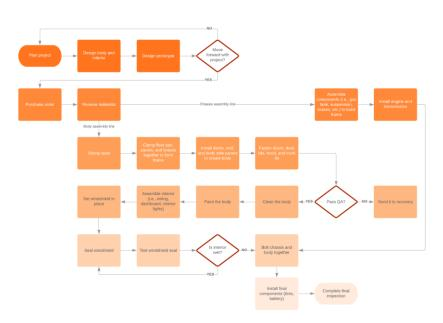
A workflow can help you see where to automate simple tasks such as sending work items from one employee to the next in a process that requires several people to complete specific tasks in a specific order. Automation makes it easy to analyze business operations, see trends, prepare for risks, and plan for expansion.

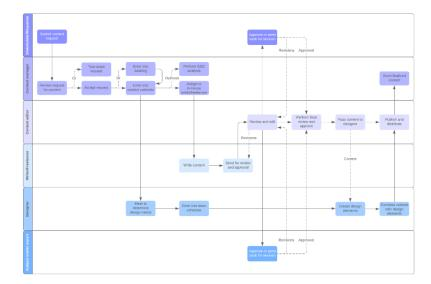
Examples of workflow

Mapping out a process workflow is not limited to certain roles or organizations within an organization. Workflows can be useful to any department that is interested in getting work done as efficiently as possible, including engineering, marketing, production, HR, sales, IT, and operations.

When you sign up for a free Lucidchart account, you can diagram any kind of business process, data process, and workflow that you need. Our extensive template library includes workflow examples for recruiting processes, IT project management, manufacturing flows, processing and qualifying leads, customer support processes, and much more.







II. Understanding Workflow Management

Workflow management is the art of organizing and automating a sequence of tasks to streamline operations and maximize efficiency. It ensures tasks flow smoothly among team members, eliminating bottlenecks and keeping projects on track.

Workflow management is the strategic arrangement of tasks and processes within a business to optimize efficiency and productivity. From onboarding a new client to launching a marketing campaign, a workflow management system is part of strategic planning.

By streamlining workflows and refining the sequence of daily tasks, workflow management enables teams to accomplish goals effectively, optimize resource allocation, and enhance project collaboration.

Effective workflow management processes and software can improve project planning while boosting productivity, improving communication, and achieving ambitious goals. This guide will cover workflow management in more depth, including the different types of workflows, the benefits of workflow management, and how to integrate workflow management into existing processes.

What is workflow management?

The workflow management process involves streamlining a company's daily activities. It includes meticulously designing, executing, and optimizing the sequence of these tasks to achieve goals more efficiently.

Mapping workflows identifies bottlenecks, unnecessary repetition, and errors. Reducing them can save time and resources while ensuring a smoother and more consistent project output.

Types of workflows

Workflow systems come in various configurations. Specific types dictate how efficiently and smoothly tasks operate.

These are some common workflow archetypes:

- Sequential workflows: This method completes tasks in a strict, predetermined order, with one step finishing before the next begins. This is ideal for processes with explicit dependencies.
- Parallel workflows: This involves tackling multiple tasks simultaneously, increasing efficiency for independent tasks.
- Mixed workflows: These workflows are a hybrid of sequential and parallel structures. Some tasks proceed in a specific order, while others happen concurrently.

Key elements of a workflow

Understanding the elements of a well-constructed workflow is vital for building efficient and successful processes.



Tasks are individual steps within a workflow. By defining clear and actionable tasks, everyone understands their role and the impact of their contribution.

Tasks rely on dedicated **resources**, such as people with specialized skills, tools, or materials. Resource planning identifies requirements and enables smooth execution.

Stakeholders are the individuals or groups invested in the workflow's success. Keeping stakeholders informed and aligned ensures everyone is on the same page and working toward the same goals.

Not every step in a workflow is straightforward. Sometimes, **decisions** determine the next course of action. **Conditions**, often phrased as "if/then" statements, act as decision points within the workflow. They guide the flow of work based on predetermined criteria.

At its core, a workflow follows a three-part structure:

- **Input** refers to raw materials or information that kick-start the workflow, such as a client request, new product idea, or email notification.
- **Transformation** happens when tasks, resources, and conditions combine to process and transform the input into something valuable. This may involve creating a marketing campaign or developing a software feature.
- **Output** is the final deliverable that the workflow produces. It could be a finished product, a completed service, or a decision.

Benefits of workflow management

Optimizing task flow is an iterative process that unlocks a cascade of benefits, including these key advantages:

- Boosted productivity: By providing clarity and eliminating confusion and wasted time, workflows allow teams to focus on core tasks, significantly increasing productivity.
- **Enhanced project collaboration:** Effective workflows break down silos and ensure continuity. This enables team members to view task assignments, deadlines, and dependencies.
- Optimized resource utilization: Workflows identify and allocate necessary resources. This avoids resource bottlenecks and ensures everyone works to capacity.
- **Streamlined processes:** Mapping task flows exposes inefficiencies and redundancies. This reveals areas for improvement and streamlines cumbersome steps.

Overcoming workflow management challenges

These are some roadblocks and strategies to manage when it comes to workflow management:



- **Resistance to change:** People can be creatures of habit. Clearly communicate the benefits of the workflow, emphasizing efficiency and reducing frustration. Encourage user feedback and involve stakeholders in the process to foster buy-in.
- **Unclear processes:** Poorly defined or opaque workflows can cause confusion. Document workflows and outline tasks, resources, and expectations for each step.
- Communication barriers: Information silos and a lack of clear communication can derail a workflow. Generate a culture of open exchanges by encouraging team members to share updates and ask questions.
- **Technology limitations:** The wrong tools can hinder a workflow. Carefully select tools that offer functionalities to streamline processes, not complicate them.

Best practices for workflow management success

Workflow management requires continuous optimization. These are some best practices:

- **Embrace documentation:** Outline each step, the resources needed, and who's responsible for what. Use flowcharts or visual aids to enhance understanding and reduce confusion.
- Communication is key: Promote a culture of open communication.
 Encourage team members to share updates, ask questions, and collaborate effectively. Use collaboration tools that provide a central hub for workflow information, progress updates, and discussions.

- **Empower teams:** Trust team members with ownership of their tasks within the workflow. Provide the resources and training they need to excel in their roles. Encourage feedback and suggestions for workflow improvement.
- Embrace continuous improvement: Schedule regular reviews to assess workflow effectiveness. Be open to adjustments as needs change. Identify bottlenecks, redundancies, or areas for improvement.
- Leverage technology: Explore workflow management software that automates repetitive tasks, facilitates collaboration, and provides valuable data insights.

The future of workflow management

Workflow management is not immune to technological advancements. Here are some emerging trends and technologies that will shape the future of workflow management:

The rise of Al: Artificial intelligence (AI) stands to revolutionize workflows. From auto-populating forms and routing approvals to analyzing data patterns and suggesting optimization strategies, AI will become an invisible hand guiding workflows toward peak efficiency.

Collaboration: The future of work is undeniably collaborative. It will rely on tools to support seamlessly integrated communication, document sharing, and project management capabilities.

Personalization: Workflow solutions must adapt to more diverse workplaces. Imagine Al-powered dashboards that provide personalized views of tasks and priorities or intelligent recommendations for optimizing individual workflows. This level of customization will empower each team member to reach their full capabilities.

The future of workflow management is about leveraging technology to empower human potential. This allows teams to focus on the creative and strategic aspects of work.



Implementing effective strategies and best practices can transform workflows from a source of frustration to a wellspring of efficiency and productivity.

Moving projects across the finish line can be challenging while juggling multiple work streams, stakeholders, and deadlines. Jira helps teams plan projects, define work, and track real-time progress. Jira offers unparalleled flexibility to customize workflows, streamline task tracking, and generate insightful reports to optimize processes.

Here's an overview of what you can do with Jira Workflows:

- **Visualize the workflow** using interactive boards that identify bottlenecks and track progress.
- **Plan and manage timelines** with interactive features that map project dependencies and align teams and stakeholders.
- **Monitor progress with dashboards** that provide a centralized view of all projects, assignments, and achievements, ensuring everything stays on track.
- **Leverage actionable insights** with preconfigured reports that identify trends, predict future performance, and inform decision-making.

Workflow management: Frequently asked questions

What is the difference between workflow management and project management?

Workflow management and project management are two powerful tools that work together to streamline a company's operations. However, they have distinct focuses:

- Workflow management centers around the sequence and execution of tasks within a process. It's a detailed recipe outlining the steps necessary to complete a recurring activity. Workflow management tools help visualize these tasks, automate repetitive actions, and ensure task completion.
- Project management deals with the broader picture. It focuses on the
 planning, execution, and monitoring of entire projects, which often involves
 multiple workflows. Project managers oversee the bigger picture and use tools
 to manage resources, track progress, and identify potential roadblocks within
 the project life cycle.

Workflow management tackles the "how" of completing specific tasks within a process. Project management focuses on the "what" and "when" of the entire project.

What are the benefits of automating workflows?

Here are some key benefits of automated workflows:

- **Increased efficiency:** Automation frees time to focus on higher-level strategic initiatives. Jira enables automation for repetitive tasks such as sending notifications, assigning tasks based on triggers, and updating project statuses.
- **Reduced errors:** Automation eliminates manual errors, ensuring consistency and accuracy. Jira offers validation rules to ensure data accuracy and conditional branching to route tasks automatically based on specific criteria.
- Faster turnaround times: Automated workflows keep tasks moving seamlessly. This results in quicker turnarounds and improved satisfaction.
 With Jira, automated workflows can trigger actions such as notifying the next team member when a task is complete.


What is an example of workflow management?

A marketing agency wants to develop blog content for a client. They can manage content creation effectively through a workflow, which might look like this:

- 1. **Ideation:** The marketing team brainstorms content ideas that align with the client's target audience and goals.
- 2. **Drafting:** A designated writer drafts a blog post on a specific topic.
- 3. **Editing:** An editor reviews the draft and provides feedback.
- 4. Client approval: The agency sends the blog post to the client for approval.
- 5. **Publishing:** After approval, the content appears on the client's website.

The key takeaway is that workflow management helps companies define, automate, and optimize task sequences within processes. This leads to increased efficiency, improved quality, and a happier workforce.

III. Workflow Design: A Guide to the Process



Business operations rely on the success of an efficient and clear chain of actions and outcomes. Leveraging the workflow can streamline the processes of individuals and departments into a combined effort toward a unified goal. Designing and implementing a high-quality workflow design can help you clarify every individual role at each stage of the organization's processes. In this article, we discuss how to create an effective workflow design and review design benefits, with tips to help you develop a workflow that improves your ability to meet business objectives.

What is workflow design?

Workflow design refers to mapping the most frequent and important tasks, resources and activities in a way that allows a team to move efficiently and effectively from one stage of a project to the next. Collaborating with a team throughout the creation of a workflow design process can increase the success and efficiency of the design. This process also usually culminates in a tangible representation of the organization's ideal workflow, such as a flowchart or other easy-to-follow diagram. Workflow design can also change over time based on the team's specific needs.

Benefits of using workflow design

Here are some benefits of using workflow design for business operations:

Clear scheduling

Designing an effective workflow can help the team understand what's expected of them at each stage of product development. This keeps the team's projects on schedule and helps you reach the organizational goals. Ensure that the plan provides adequate labor and time during each part of the schedule to achieve accurate and efficient results.

Increased accuracy

Clearly defined workflows can increase accuracy by providing documented processes for each stage of the development process. Good workflow design can also help enhance focus and communication by clearly delineating the requirements of each task. Setting goals, timelines and metric measurements for each process ensures you check the quality and accuracy regularly.

Consistent transparency

An effective workflow design provides transparency throughout the development cycle. In a quality workflow, leaders, team members and stakeholders can identify and understand the status of a project throughout development. This may be especially true when leveraging digital tools for creating and communicating a workflow.

Interdepartmental collaboration

Good workflow design can help departments work together more successfully by improving communication. Strong workflow design often establishes formal processes for interdepartmental collaboration, which can enhance organizational outcomes. Workflow design might also highlight new areas where different departments and individuals can work together.

Improved efficiency

An effective workflow design provides clarity for how to make decisions and proceed from one stage of a development process to the next. This can support greater efficiency in a team by ensuring the right individuals connect effectively when necessary. With improved communication and collaboration, the occurrence of delays and errors can decrease for a more efficient work environment.

How to create an effective workflow design

If you're interested in creating an effective workflow design, here are some steps you can use:

1. Choose a diagram type

Research workflow diagram types to decide which tool works best for the team. Some industries may use a particular set of symbols as a workflow best practice, so familiarize yourself with the preferred strategy in your field. Many workflow diagrams use a combination of shapes like diamonds and parallelograms, different lines and arrows and typed text that explains what each item represents.

2. Identify tasks

To align the organization's tasks meaningfully, first specify which tasks to include. Try brainstorming tasks and processes with the team to ensure you include each important aspect of the processes. You can also try working sequentially, identifying tasks that occur at the beginning, middle and end of your work processes.

3. Establish connections

Clarify how the tasks you identified relate to one another. Consider which tasks can occur independently and which tasks depend on another task for completion. Tasks in your workflow might relate to each other in numerous or complex ways, so be sure to collaborate with the individuals involved for clarity.

4. Clarify output

A strong workflow design highlights what each task entails and identifies the intended outcome of those tasks. Detailing the objective of each task and stage in the workflow can help make each process more accessible to other parties who may use it. You can establish goals, timelines and metrics to measure the outcome and quality of production at the end of each stage in the process.

5. Find component workflows

Examine each part of the workflow and look for potential sub-workflows. Remember to include these sub-workflows, including specific tasks and individuals, in your final diagram. Having each process defined and separated as clearly as possible makes it easier to identify and complete each stage.

Workflow design tips

Here are some additional tips for successful workflow design:

- Consider organizational culture. The most effective workflow design is
 usually one that supports the team's work preferences and group culture.
 Consider their preferences regarding factors such as the frequency of
 meetings and modes of communication when designing your workflow.
- Leverage executive support. When implementing any new process, it can
 be helpful to attain the organizational leaders' support. Try to use executive
 enthusiasm for your workflow development to encourage team members'
 support as well.

IV. 3 Trends In Workflow Automation To Keep Up With

By all accounts, the robots had a banner 2020. At least, iRobot did. The company behind household products like the Roomba vacuum and Braava mop celebrated the beginning of 2021 with a 28% increase in year-over-year revenue, according to a media release.

True, the success of iRobot amid a global pandemic could mean nothing. On the other hand, it could illustrate just how comfortable society has become with automation.



To be sure, some naysayers grumble that too much automation spoils the human broth—or at least puts jobs at risk. The jury's out on whether automation will cause widespread job elimination, though. Some studies cite that for every position lost to automation, more will appear to take care of the automatronic systems. Regardless, it would seem automation is here to stay in all facets of life, including the office.

1. Automation is being used to elevate the customer experience (CX).

Far too many people can't help but associate automation with annoying interactions. Case in point: The chatbot that just can't seem to fetch the right answer, or even

understand the question. Yet automation can just as easily heighten CX, particularly if the automation software's augmented by "practical AI."

What's the difference between standard and practical AI? According to cloud-based contact center platform Five9, practical AI is built around not just self-learning but self-correcting. In essence, it recognizes mistakes, diagnoses them with the help of a human employee, and moves ahead.

By including a human component into the AI self-correcting equation, AI software can actually make fewer secondary errors. At the same time, the employee gets the opportunity to train and guide the AI software to take over repetitive tasks without fear of constant mishaps.

2. Employees are turning their reclaimed free time into classroom time.

One of the biggest boons of an automated workflow is gaining back precious minutes, which turn into even more precious hours. Accordingly, many workers are asking, "What can I do to maximize my newfound time savings?" And plenty are coming to the same answer: Start learning.

It's a wise response. Pew Research notes that around eight out of 10 Americans believe a large proportion of work will be handled by bots within the next 30 years. Who could deny that upskilling is a far better choice than just swapping new mundane tasks for old ones? That would be about as smart as eating a cupcake instead of a donut. As such, online training has seen a tremendous increase as more responsibilities move toward automation.

3. Employees have begun hacking their jobs through selfautomation.

If you could get eight hours of work done in four hours with a little automation help, would you? Of course. Anyone would. That's why so many employees have started investing in automation even if they don't have the backing of their employers. In fact, some workers aren't telling their employers they're using automation at all, which is causing a fascinating debate.

What's the issue? It stems from employers who feel that the self-hackers might be taking advantage of their companies. Nevertheless, traditionally white collar employees (who are more likely to be in a position to self-hack their to-do lists through automation) argue that they're being paid for work done, not hours clocked.

V. Streamlining Your Workflow: Tools and Techniques to Increase Efficiency

Workflows are standardised operating procedures devised by the management to complete various business tasks. These are prepared for all functions, including manufacturing, marketing, administration, distribution, sales, etc. It is represented as a flowchart or a checklist that provides the steps required for completing the activity. The workflows help employees to stay focused, meet deadlines and maintain high levels of agility while performing the tasks.

Streamlining these workflows involves evaluating the current procedures and finding ways of making them more efficient. It helps increase productivity, reduce costs, and satisfy customers effectively. Thus, business owners consistently improve workflows to gain a competitive edge. With the invention of technology, it has become easier to improve. So, here is a list of **tools and techniques that help increase efficiency by streamlining workflows**. Implementing these can help entrepreneurs maximise output and minimise waste.

1. Process Mapping and Workflow Analysis



Running a business is a dynamic activity that requires adapting and evolving rapidly to cater to the changing needs of the customers and transforming market forces. Entrepreneurs cannot become complacent and continue to use outdated methods that get rejected by the customers and impact sales. They have to improve the existing processes through monitoring and adjustments consistently. It is known as business process management and aids in organising projects and removing weak links.

Thus, process mapping is used to streamline workflows by budding entrepreneurs who purchase a Sydney business for sale. It involves creating a visual map of the workflow to identify time-consuming and repetitive steps that can be replaced with advanced steps. The map helps entrepreneurs improve and communicate the steps to the stakeholders with expedited timelines and enhanced efficiencies.

2. Improve Communication With Employees

Lack of proper communication among team members and between the management and the workforce can impact the output. It can lead to delays, misunderstandings, errors and unnecessary expenses, leading to wastefulness. Thus, entrepreneurs must create channels of communication that all members can utilise for clear interactions and frequent engagement. It helps to make decisions quickly and provide feedback to make progress while keeping the workforce satisfied.

With remote work becoming increasingly common, developing communication protocols and tools for successful collaboration is vital. Businesses must encourage the use of user-friendly and upgraded tools, such as Zoom, Microsoft Teams, Google Meet, Slack, Trello, and Asana. These help share ideas, files, and feedback instantly.

3. Use Tech to Automate Repetitive Tasks

Automation has become one of the most significant elements in the current business setting. It can save a lot of time of critical resources and increase the speed of completing various tedious activities. Business automation eliminates the risk of errors and ensures compliance with standardisation protocols. It increases the security of data used and shared by the employees and improves productivity.

Thus, if you plan to purchase a business for sale in Sydney, you must adopt automation to scale up quickly and offer excellent customer experiences. Automation tools use artificial intelligence and machine learning to boost productivity and minimise expenses. They can be used for varied activities like marketing, accounting, and administration, such as Zapier, HubSpot, Grammarly, Ontraport, etc.

4. Adopt Time Management Tools



The workforce has to complete a range of tasks every day. They must complete them on time to accomplish business goals and satisfy the customer base. Time management helps employees to become organised and prioritise projects based on urgency. Entrepreneurs must encourage the workforce to implement time-saving techniques that reduce delays, such as the Pomodoro technique and the Eisenhower Matrix.

Besides using techniques that reduce distractions, business owners must adopt digital tools to help employees adhere to timelines. These include a time-tracking tool called Toggl Track, a to-do list tool called Prioritize, and the Google Calendar for scheduling tasks and meetings.

5. Increase Autonomy With Project Management

Productivity can be increased by making employees engaged and interested in their work. Entrepreneurs can achieve this goal by delegating important responsibilities to competent workers. They must showcase trust in the abilities of their workforce and assign key performance indicators to make them accountable. A rewards and recognition program can further keep them motivated to perform.

Entrepreneurs can use project management tools to track the progress of assigned tasks. This enhances supervision and eliminates the need for micromanagement, empowering employees. The best project management tools that can be adopted by entrepreneurs who purchase a business for sale Sydney include Asana, Trello, Wrike, ClickUp, Monday.com, Zoho Projects, etc.

6. Leverage Cloud-based Platforms

Cloud computing and using cloud-based solutions are becoming popular among businesses in NSW to secure vast amounts of data and store it effectively. Cloud services can be used in three ways: software as a service (SaaS), infrastructure as a service (IaaS), and platform as a service (PaaS). They allow businesses to scale up quickly and maintain flexibility while saving costs and increasing secure collaborations.

Employees can enjoy a less stressful work environment since most tasks are completed quickly. Cloud-based platforms help to maintain quality and prevent data loss while increasing sustainability. These services can be used for various activities, such as Salesforce and HubSpot for CRM, Netsuite for ERP, and Sage for HRM.

7. Use Information Security Management Tools



If you have purchased a Sydney business for sale, you must acquire information security management tools to maintain data privacy. Cyber attacks are on the rise in the city, and several small businesses have lost their confidential data in these strikes. Also, the use of data has increased significantly for all business types and they must safeguard it with the help of technology.

Businesses can improve their performance and output with the help of advanced tech tools and techniques that eliminate redundant activities. They must adopt lean practices to become agile and adopt automation to increase operational efficiency while maintaining standardisation.

CONCLUSION

Mastering workflows is essential for any business seeking to remain agile, competitive, and efficient in an increasingly fast-paced world. By understanding the components of effective workflows, leveraging technology to automate tasks, and continually evaluating and refining processes, organizations can drive productivity, reduce operational costs, and foster a culture of continuous improvement.

Adopting these strategies ensures that every team member contributes to a streamlined operation, allowing the business to focus on innovation and growth. Through the principles and practices outlined in this guide, businesses can achieve well-organized, efficient workflows that support long-term success and sustainability.

REFERENCES

What is a workflow? Benefits and examples of repeatable processes | Lucidchart

https://www.lucidchart.com/blog/what-is-workflow#:~:text=A%20business%20workflow%20is%20a,the%20right%20way%20every%20time.

Understanding workflow management | Atlassian

https://www.atlassian.com/agile/project-management/workflow-management

Workflow Design: A Guide to the Process | Indeed, Retrieved 18 August 2024 from

https://www.indeed.com/career-advice/career-development/workflow-design

By Serenity | 3 Trends In Workflow Automation To Keep Up With | Forbes, Retrieved 18 March 2021 from

https://www.forbes.com/sites/serenitygibbons/2021/03/18/3-trends-in-workflow-automation-to-keep-up-with/

By Lucas | Streamlining Your Workflow: Tools and Techniques to Increase Efficiency | Business2Sell, Retrieved 10 July 2024 from https://www.business2sell.com.au/blogs/evaluation/streamlining-your-workflow-tools-and-techniques-to-increase-effi